CASCATA CHANDELIER CEILING MOUNTING PLATE

FINISH

satin brass finish with wavy kiln glass bronze finish with wavy kiln glass polished nickel finish with wavy kiln glass

DIMENSIONS (body of fixture)

ø 1450 x 640 mm (dia x h)

WEIGHT

40kg (88.2lbs)

please ensure ceiling structure is strong enough to support the weight of the light

OVERALL DROP

minimum 850 mm maximum on request 5650 mm supplied with 2500 mm suspension cables

ILLUMINATION

220-240v - integrated LED - 50w - 2700k 110-130v - integrated LED - 50w - 2700k LED driver to be installed in the cavity drivers must be installed up to 20 meters from the body of the light

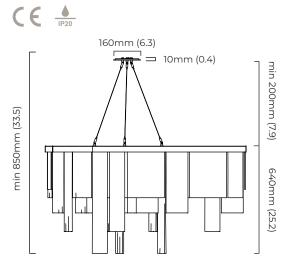
DIMMING

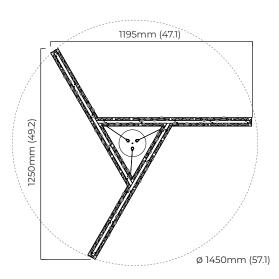
trailing dimmable / phase cut (rotary dimmer) - standard DALI option available (220-240v only) 0/1-10v (220-240v) - on request

CEILING ROSE / PLATE

round ceiling plate - ø 160 x 10 mm (dia x h)

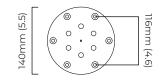
CERTIFICATION



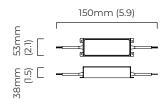




mounting plate dimensions



LED driver dimensions



^{*}Diagrams are not to scale.

| SKU NUMBER | FINISH DESCRIPTION | VOLTAGE |
|-------------------|---|----------|
| CASCHOBZWG-CM-240 | bronze finish with wavy kiln glass | 220-240V |
| CASCHOSBWG-CM-240 | satin brass finish with wavy kiln glass | 220-240V |
| CASCHOPNWG-CM-240 | polished nickel finish with wavy kiln glass | 220-240V |
| CASCHOBZWG-CM-110 | bronze finish with wavy kiln glass | 110-130V |
| CASCHOSBWG-CM-110 | satin brass finish with wavy kiln glass | 110-130V |
| CASCHOPNWG-CM-110 | polished nickel finish with wavy kiln glass | 110-130V |

CASCATA CHANDELIER CEILING ROSE

FINISH

satin brass finish with wavy kiln glass bronze finish with wavy kiln glass polished nickel finish with wavy kiln glass

DIMENSIONS (body of fixture)

ø 1450 x 640 mm (dia x h)

WEIGHT

40kg (88.2lbs)

please ensure ceiling structure is strong enough to support the weight of the light

OVERALL DROP

minimum 880 mm maximum on request 5680 mm supplied with 2500 mm suspension cables

ILLUMINATION

220-240v - integrated LED - 50w - 2700k 110-130v - integrated LED - 50w - 2700k LED driver to be installed in the ceiling rose

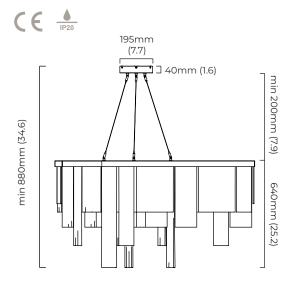
DIMMING

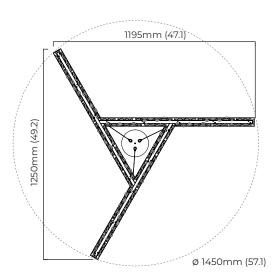
trailing dimmable / phase cut (rotary dimmer) - standard DALI option available (220-240v only) 0/1-10v (220-240v) - on request

CEILING ROSE / PLATE

round ceiling rose - ø 195 x 40 mm (dia x h)

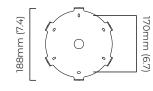
CERTIFICATION







mounting plate dimensions



*Diagrams are not to scale.

| SKU NUMBER | FINISH DESCRIPTION | VOLTAGE |
|-------------------|---|----------|
| CASCHOBZWG-CR-240 | bronze finish with wavy kiln glass | 220-240V |
| CASCHOSBWG-CR-240 | satin brass finish with wavy kiln glass | 220-240V |
| CASCHOPNWG-CR-240 | polished nickel finish with wavy kiln glass | 220-240V |
| CASCHOBZWG-CR-110 | bronze finish with wavy kiln glass | 110-130V |
| CASCHOSBWG-CR-110 | satin brass finish with wavy kiln glass | 110-130V |
| CASCHOPNWG-CR-110 | polished nickel finish with wavy kiln glass | 110-130V |

CASCATA CHANDELIER CEILING MOUNTING PLATE - DALI-A

FINISH

satin brass finish with wavy kiln glass bronze finish with wavy kiln glass polished nickel finish with wavy kiln glass

DIMENSIONS (body of fixture)

ø 1450 x 640 mm (dia x h)

WEIGHT

40kg (88.2lbs)

please ensure ceiling structure is strong enough to support the weight of the light

OVERALL DROP

minimum 840 mm maximum on request 5640 mm supplied with 2500 mm suspension cables

ILLUMINATION

220-240v - integrated LED - 50w - 2700k DALI LED driver to be installed in the cavity drivers must be installed up to 20 meters from the body of the light

DIMMING

DALI compatible

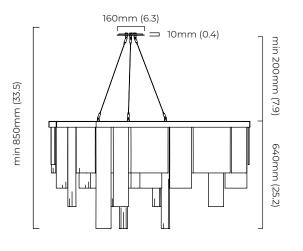
CEILING ROSE / PLATE

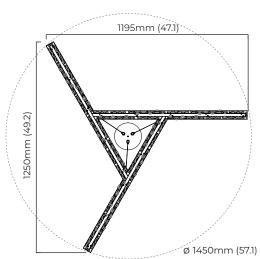
round ceiling plate - ø 160 x 10 mm (dia x h)

CERTIFICATION



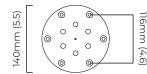




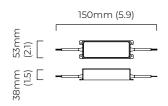




mounting plate dimensions



LED driver dimensions



^{*}Diagrams are not to scale.

| SKU NUMBER | FINISH DESCRIPTION | TYPE OF DALI | VOLTAGE |
|-------------------------|---|---|----------|
| CASCHOBZWG-CM-DALIA-240 | bronze finish with wavy kiln glass | DALI A included - For lights that do not require aesthetic alterations. Dali can be fitted inside the ceiling/wall cavity | 220-240V |
| CASCHOSBWG-CM-DALIA-240 | satin brass finish with wavy kiln glass | DALI A included - For lights that do not require aesthetic alterations. Dali can be fitted inside the ceiling/wall cavity | 220-240V |
| CASCHOPNWG-CM-DALIA-240 | polished nickel finish with wavy kiln glass | DALI A included - For lights that do not require aesthetic alterations. Dali can be fitted inside the ceiling/wall cavity | 220-240V |

CASCATA CHANDELIER CEILING ROSE - DALI-A

FINISH

satin brass finish with wavy kiln glass bronze finish with wavy kiln glass polished nickel finish with wavy kiln glass

DIMENSIONS (body of fixture)

ø 1450 x 640 mm (dia x h)

WEIGHT

40kg (88.2lbs) please ensure ceiling structure is strong enough to support the weight of the light

OVERALL DROP

minimum 880 mm maximum on request 5680 mm supplied with 2500 mm suspension cables

ILLUMINATION

220-240v - integrated LED - 50w - 2700k DALI LED driver to be installed in the ceiling rose

DIMMING

DALI compatible

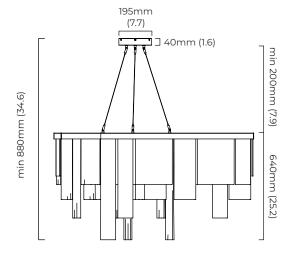
CEILING ROSE / PLATE

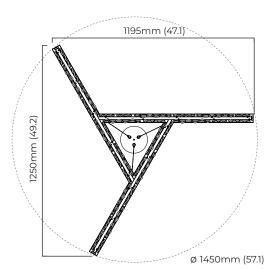
round ceiling rose - ø 195 x 40 mm (dia x h)

CERTIFICATION



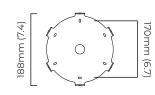








mounting plate dimensions



^{*}Diagrams are not to scale.

| SKU NUMBER | FINISH DESCRIPTION | TYPE OF DALI | VOLTAGE |
|-------------------------|---|---|----------|
| CASCHOBZWG-CR-DALIA-240 | bronze finish with wavy kiln glass | DALI A included - For lights that do not require aesthetic alterations. Dali can be fitted inside the existant ceiling rose | 220-240V |
| CASCHOSBWG-CR-DALIA-240 | satin brass finish with wavy kiln glass | DALI A included - For lights that do not require aesthetic alterations. Dali can be fitted inside the existant ceiling rose | 220-240V |
| CASCHOPNWG-CR-DALIA-240 | polished nickel finish with wavy kiln glass | DALI A included - For lights that do not require aesthetic alterations. Dali can be fitted inside the existant ceiling rose | 220-240V |