Isle 03



ISLE03A



An ode to quiet strength, Isle is a play both on illusion and perception allowing lightness to anchor and foundations to rise. Composed of a delicate glass tube resting on solid-stone and aluminum pedestals and suspended in mid-air like a surreal bridge, Isle is minimal, but never simplistic.

ТҮРЕ	Suspension			
CONSTRUCTION	Frosted glass tube Polished aluminum or marble block and slab Polished aluminum endcap, canopy and anchors Polyester cord			
SPECIFICATIONS	Power consumption: 45W			
	Colour temperature: 3000K 2700K dim to warm 3000K to 2200K dim to warm 2700K to 2200K			
	Lumen output: 2700K - 2439 lm			
	Colour rendering index: ≥90 CRI Colour consistency: 3 SDCM Expected lifetime: ≥50 000h			
CONTROL	120/277V on/off, 0-10V, or phase dimming 220-240V: On/Off, Phase Dimming, DALI Refer to our recommended list of dimmer models on page 6			
CORD LENGTH	Mains/line cords- 120" / 304 cm Non-electrical cords- 96" / 244 cm			
WEIGHT	ISL03A- 17.5lb / 7.9Kg ISL03B- 20.5lb / 9.3Kg			
CERTIFICATIONS	©®™ UKA CE vKoHS & IP20			
WARRANTY	2 years			

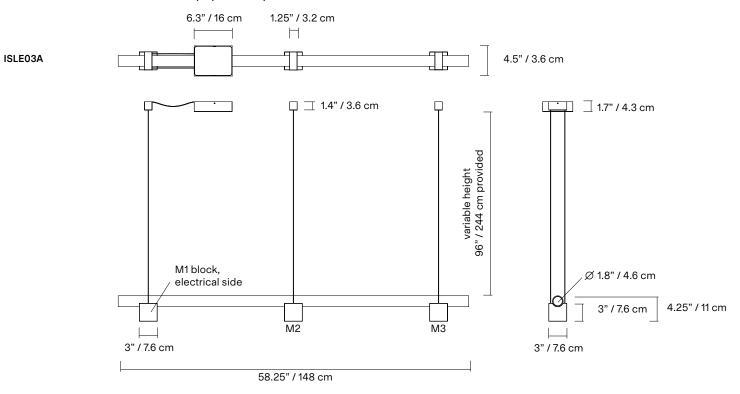
ISLE03B

NOTES

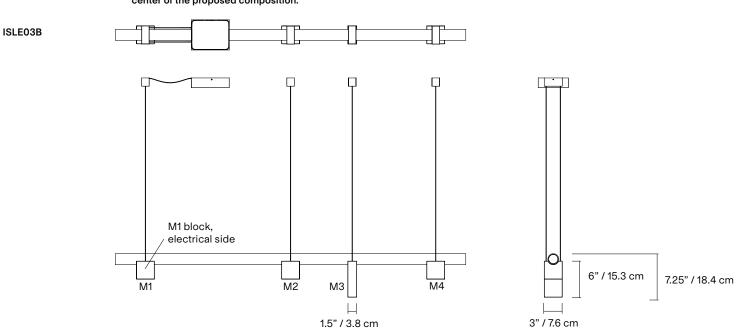
- The canopy can be offset from composition.
- Luminaire total height (ceiling to lowest point of luminaire)
 Min 12"/30 cm
 Max 102"/259 cm

- *For any height outside these parameters, contact Lambert & Fils
 For installation on slanted ceiling, contact Lambert & Fils
 Ceiling anchors can be used as junction boxes for daisy chain. If needed, please inform your representative.
- Dimensions are approximate and may vary slightly

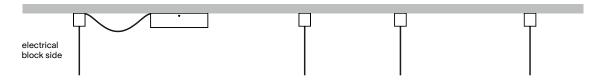
The canopy cannot be installed in the center of the proposed composition.



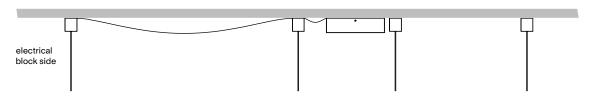
The canopy cannot be installed in the center of the proposed composition.

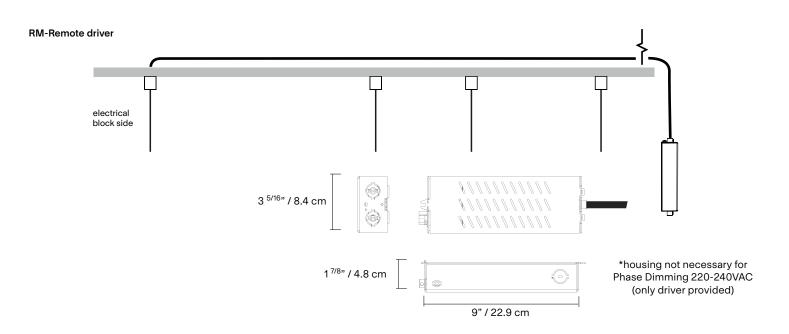


SM- Surface mounted



DC- Daisy chain (only for Isle 03B)





REMOTE DRIVER HOUSING

Must be accessible for maintenance in a well aerated location for heat dissipation

Use the following chart to determine proper wiring gauge according to the distance to its location.

GAUGE

18AWG (0.75mm²) 16AWG (1.5mm²) 14AWG (2.5mm²) 12AWG (4mm²)

MAX ALLOWABLE DISTANCE

85 ft. / (26 m) 136 ft. / (41 m) 216 ft. / (66 m) 343 ft. / (105 m)

MATERIAL*







GU Guatemala green marble



PI ala Pink portugal marble



RL Red levanto marble



RN Red negrais marble

CORD



BK Black



SM Surface mounted



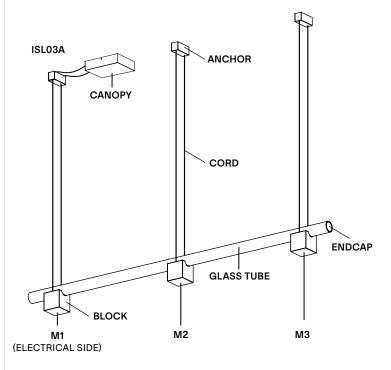


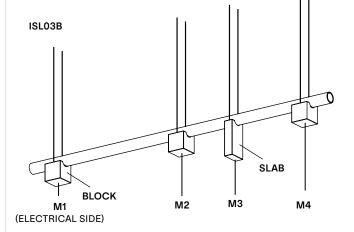


NOTES

- Must be installed by an electrician
- LED may only be changed by Lambert & Fils or other authorized personnel
- Not protected against liquids (refer to IP20)
- Additional charges for modifications or for special orders
- Please refer to maintenance sheet on our website for cleaning instructions
- *All marble colours and vein patterns are unique to each block.

LAMP ANATOMY





		Example	Fill with your selection	
COLLECTION	ISL Isle	ISL	ISL	
MODEL	03	03	03	
CONFIGURATION	А В	A		
MATERIAL 1 - M1 ELECTRICAL BLOCK	AL Polished Aluminum BM Black Marquina marble GU Guatemala Green marble PI Pink Portugal marble RL Red Levanto marble RN Red Negrais marble	AL		
	AL Polished Aluminum BM Black Marquina marble GU Guatemala Green marble PI Pink Portugal marble RL Red Levanto marble RN Red Negrais marble	AL		
	AL Polished Aluminum BM Black Marquina marble GU Guatemala Green marble PI Pink Portugal marble RL Red Levanto marble RN Red Negrais marble	AL		
	AL Polished Aluminum BM Black Marquina marble GU Guatemala Green marble PI Pink Portugal marble RL Red Levanto marble RN Red Negrais marble	AL		
CORD	BK Black	ВК	вк	
CANOPY AND ANCHORS	AL Polished aluminum	AL	AL	
	SM Surface mounted DC Daisy chain (only for Isle 03B) RM Remote driver	SM		
	WL Warm light (2700K) NL Neutral light (3000K) D27 Dim to warm (2700K-2200K) D30 Dim to warm (3000K-2200K) CCT Other CCT available upon request**	WL		
DIMMING	ZT 0-10V (120VAC only) PH Phase dimming DA DALI (220-240VAC only)	ZT		
FULL SKU		ISL03AALALALBKALSMWLZT		
		NOTES		

**Specific CCT selection only available in 100k increments, from 2200K to 4000K inclusively and not available with Dim-to-Warm feature.

TESTED DIMMER COMPATIBILITY LIST - 120V

Compatible with Trailing Edge dimming (Reverse Phase/ELV) or Leading Edge (Forward Phase) dimming. We strongly recommend using dimmers that require a Neutral wire connection.

DIMMER BRAND	MODEL	MAX LEVEL	MIN LEVEL	DIMMING PROTOCOL
Lutron Diva	DVELV-300P	100%	1%	Phase Cut
Lutron Diva	DVELV-303P	100%	1%	Phase Cut
Lutron Diva	DVRP-253P	100%	1%	Phase Cut
Lutron Skylark	CTELV-303P	100%	1%	Phase Cut
Lutron Skylark	SELV-300P	100%	1%	Phase Cut
Lutron Skylark	SELV-303P	100%	1%	Phase Cut
Lutron Skylark	CTRP-253P	100%	1%	Phase Cut
Lutron Maestro	MA-PRO	100%	1%	Phase Cut
Lutron Caseta	PD-5NE	100%	1%	Phase Cut
Lutron Nova	NTELV-300	100%	1%	Phase Cut

Some dimmers require a minimum load, check specifications.

We recommend conducting your own test before final installation.