

RIO 'Ring it on'

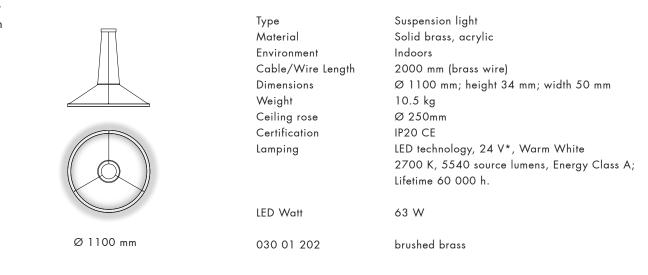
Designed by Peter Straka Vienna 2015

The RIO In and Out, a solid brass ring embedded with LEDs on both sides is suspended by near invisible brass wires from a smaller ring, casting sculptural shadows onto the ceiling. Also availa-ble are ceiling and suspension versions with the LEDs embedded on either the inside (RIO in) or the outside (RIO out) of the ring.



Process: All components of the rings of R I O are solid brass, the finish is brushed, oiled and waxed. Lastly the components are assembled to a system that can be used as Ceiling, Suspension or Wall Lighting.

R I O In and Out Suspension



R I O In and Out Ceiling/Wall		Type Material Environment Stem Length Dimensions Weight Certification Lamping	Ceiling / Wall light Solid brass, acrylic Indoors 100 - 500mm Ø 1100mm; height 34mm; width 50mm 10.5kg IP20 CE LED technology, 24 V*, Warm White 2700 K, 5540 source lumens, Energy Class A Lifetime 60 000 h.
	Ø 1100 mm	LED Watt	63 W
		030 02 202	brushed brass
R I O In Ceiling/Wall		Type Material Environment Stem Length Dimensions Weight Certification Lamping	Ceiling / Wall light Solid brass, acrylic Indoors 100 - 500 mm Ø 900 mm; height 25 mm; width 27 mm 5 kg IP20 CE LED technology, 24 V*, Warm White 2700 K, 4070 source lumens, Energy Class A; Lifetime 60 000 h.
	Ø 900 mm	LED Watt	42 W
		030 03 202	brushed brass
R I O			
in Suspension		Type Material Environment	Suspension light Solid brass, acrylic Indoors

Cable/Wire Length

Dimensions

Certification

Weight

Lamping

LED Watt

Ø 900 mm

030 04 202

3000 mm (brass wire)

5 kg

IP20 CE

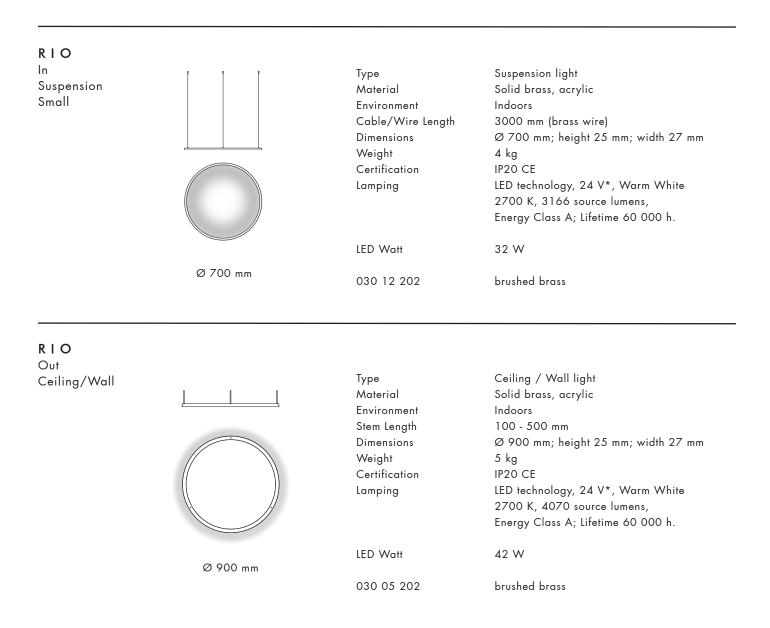
42 W

brushed brass

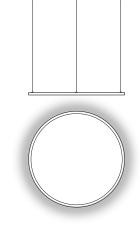
 \varnothing 900 mm; height 25 mm; width 27 mm

LED technology, 24 V*, Warm White

2700 K, 4070 source lumens, Energy Class A; Lifetime 60 000 h.

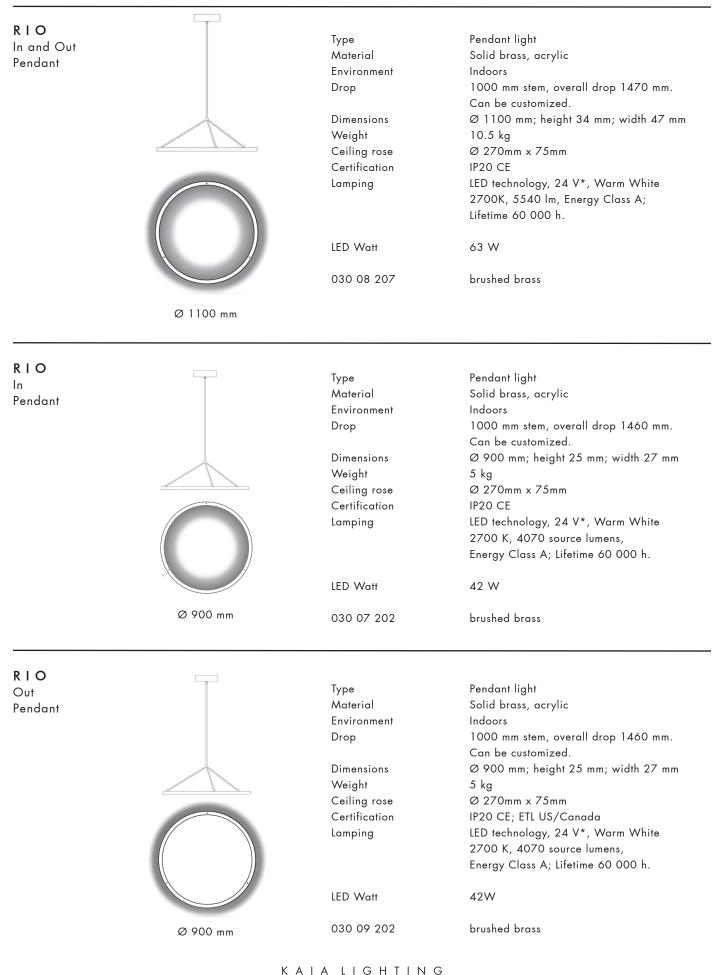






Type Material Environment Cable/Wire Lenght Dimensions Weight Certification Lamping	Suspension light Solid brass, acrylic Indoors 3000 mm (brass wire) Ø 900 mm; height 25 mm; width 27 mm 5 kg IP20 CE LED technology, 24 V*, Warm White
	2700 K, 4070 source lumens, Energy Class A; Lifetime 60 000 h.
LED Watt	42 W
030 06 202	brushed brass

Ø 900 mm



London & Vienna

RIO Mounting Options * PSU RIO In and Out - Suspension (030 01 202) Ceiling Rose Ø 280 mm Ð Θ * PSU remote RIO In - Suspension (030 04 202) Ð Θ RIO Out - Suspension (030 06 202) * Access panel required * PSU remote RIO In and Out - Ceiling/Wall (030 02 202) RIO In - Ceiling/Wall (030 03 202) \oplus Θ RIO Out - Ceiling/Wall (030 05 202) * Access panel required

ATTENTION Wire marked with red is conducting.

The maximum distance from the linear led of the ring to the PSU is 3 meters. For any longer distance please contact sales@kaialighting.com.

DRIVER LOCATION

Lights supplied with a non-dim 24V driver as standard. Additional dimmer needs to be specified.

DIMMING OPTIONS

Dimming options are available on request (DMX, 1-10 V, Dali, CASAMBI, RemoteControl). Lighting control system specifications should be clarified before placing the order.

* Please contact sales@kaialighting.com for further information on dimmers, transformers etc. Please note KAIA Ltd cannot take any responsibility for the connection with your dimming or central control system. It is the customer's responsibility to ensure the compatibility with their systems.

** Lighting fixtures designed for the indoor environment up to 24° Celsius.

www.kaialighting.com

sales@kaialighting.com