# HT NOW LIGHT NOW LIGHT NOW LIGHT N



IT NOW LIGHT NOW LIGHT NOW LIGHT NO



#### bent

by Sebastian Herkner FLOOR LAMPS

Presenting the beauty of glass through simple abstract forms, Bent is a sculptural piece with a unique presence. A simple black steel frame allows its centrepiece to shine brightest; one or two curved sections of fluted and coloured glass. The simple pattern on the glass surfaces extends the light source to present a wave of form and light — illuminating even the darkest interiors.

#### kumo

by no-made TABLE AND FLOOR LAMPS

Merging two spherical shapes into one handblown glass silhouette creates Kumo's unique form — referencing that of traditional Japanese paper lanterns. A strong limestone base in a matching tone supports the warm glow of the glass above; a balanced addition to your interior.





#### magma by Ferréol Babin LAMPS

From its earthy base to floating illuminated top, Magma pulls the elements together into one sculptural centrepiece. An oblong shaped handblown glass globe shines softly onto the strong, angular ceramic base below; whose fat lava glaze bubbles and streaks to reveal its own unique character.

### stellar grape and wall

by Sebastian Herkner
FLOOR AND WALL LAMPS

Providing a dash of texture and a hazy focal point to your interior, Stellar expands the family into a new galaxy. Simple in appearance, the half-frosted acetate and half-ribbed sphere casts a particular glow. The discreet black steel fixing to the rear puts this unique handblown glass globe at the centre of your universe.

#### bent

by Sebastian Herkner FLOOR LAMPS



ART. NR		COLOUR	
ONE	TWO	SHADE	BASE
2200G	2201G	smoky grey	black
2200W	2201W	transparent	black

#### MATERIAL

glass and steel

#### LIGHT SOURCE

BULB LED band, 16W, 1600lm, 2700K warm white, 220-240V, 50/60Hz CABLE 4000mm, with foot dimmer and Euro plug

#### **PROCESS**

Eace piece is created from uncoloured or coloured cast glass. The frame is constructed in powder coated steel. Bubbles, streaks, and other variations in size and colour are part of the handmade production process, and not defects of the design or production.

#### DIMENSIONS mm

340Ø x 1640H



#### kumo

by no-made
TABLE AND FLOOR LAMPS







ART. NR			COLOUR	
SMALL	MEDIUM	HIGH	SHADE	BASE
5900G	5901G	5902G	smoky grey acetato	taupe
5900W	5901W	5902W	white acetato	white

#### MATERIAL

glass and limestone

#### LIGHT SOURCE

#### SMALL

BULB LED, E27, 4W,  $450\times75$ H mm, 400lm, 2700K warm white, 220-240V, 50/60Hz, 30'000h, A++ CABLE 4000mm, with foot switch and Euro plug

#### MEDIUM AND BIG

BULB LED, E27, 7W,  $80\varnothing$  × 120H mm, 806lm, 2700K warm white, 220-240V, 50/60Hz, 30′000h, A++ CABLE 4000mm, with foot switch and Euro plug

#### PROCESS

Eace piece is created from coloured handblown glass. The base is in limestone. Bubbles, streaks, and other variations in size and colour are part of the handmade production process, and not defects of the design or production.

#### **DIMENSIONS** mm

SMALL

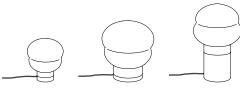
260Ø × 290H

MEDIUM

420Ø × 450H

HIGH

350Ø × 540H



### magma by Ferréol Babin LAMPS









ART. NR				COLOUR	
ONE LOW	ONE HIGH	TWO LOW	TWO HIGH	SHADE	BASE
6300GG	6301GG	6302GG	6303GG	smoky grey acetato	black
6300GW	6301GW	6302GW	6303GW	smoky grey acetato	white
6300WG	6301WG	6302WG	6303WG	white acetato	black
6300WW	6301WW	6302WW	6303WW	white acetato	white

#### MATERIAL

glass and ceramic

#### LIGHT SOURCE

BULB LED, E27, 7W, 80Ø x 120H mm, 806lm, 2700K warm white, 220-240V, 50/60Hz, 30'000h, A++ CABLE 4000mm, with foot switch and Euro plug

Eace piece is created from coloured handblown glass. The base is in limestone. Bubbles, streaks, and other variations in size and colour are part of the handmade production process, and not defects of the design or production.

#### **DIMENSIONS** mm

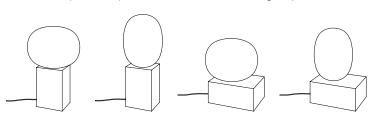
ONE LOW

 $410L \times 410W \times 605H$ ONE HIGH

300L × 300W × 690H TWO LOW

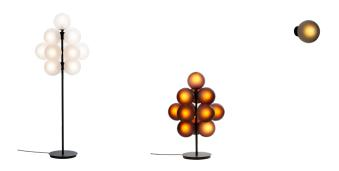
 $380L\times300W\times550H$ TWO HIGH

380L × 300W × 550H



## **stellar grape and wall** by Sebastian Herkner

FLOOR AND WALL LAMPS



#### ART. NR

GRAPE SMALL	GRAPE BIG	GRAPE WALL
6300GG	6301GG	6302GG
6300GW	6301GW	6302GW
6300WG	6301WG	6302WG

#### MATERIAL

glass and steel

#### LIGHT SOURCE

BULB LED, E27, 7W,  $80\% \times 120 H$  mm, 806 Im, 2700 K warm white, 220-240 V, 50/60 Hz, 30'000 h, A++CABLE 4000mm, with foot switch and Euro plug

Eace piece is created from coloured handblown glass. The base is in limestone. Bubbles, streaks, and other variations in size and colour are part of the handmade production process, and not defects of the design or production.


#### **DIMENSIONS** mm

GRAPE SMALL  $410L \times 410W \times 605H$ 

GRAPE BIG 300L × 300W × 690H

GRAPE WALL

380L × 300W × 550H



# NOW LIGHT NOW LIGHT NOW LIGHT NOW LIG





www.pulpoproducts.com info@pulpoproducts.com +49 7621 168 01 03